# THE GAME CHANGERS

CAPTER CAR

Brunswick's legacy is derived from building the best. If you look inside a Brunswick table, this becomes clear as you see innovation after innovation. Every extra step we take in the building process ensures we achieve superior accuracy and consistency in our tables. We are proud to stand behind the quality, materials and workmanship of every product that carries the Brunswick name.



### ACCURATE NOSE HEIGHT

Banking and rebound accuracy rely on the nose height of the table's cushion rubber. Brunswick's automated, pneumatically controlled machines precisely place the cushion rubber ensuring consistent nose height all around the table that meets the 64% of a 2.25" diameter ball standard.



#### SOLID HARDWOOD RAILS

Brunswick rails are made of solid hardwood. The rails are machined to exacting standards and provide a solid foundation behind the cushion rubber to ensure exceptional accuracy and performance.



No the West of the

- The series and

A CARLES

a and the second s

the Marsh

and the second

#### HIGH PERFORMANCE™ **NUT PLATES**

Our exclusive nut plates allow for the application of 70% more torque to each connection. ensuring a solid, seamless transition between rail and slate that enhances performance and playability.



#### HARDENED DOME WASHER

Our hardened dome washer ensures that the rail is gripped directly on the table, providing constant tension, which prevents turning, sinking and loosening over time.



#### **SUPERSPEED® CUSHION RUBBER**

Brunswick SuperSpeed cushions have set the standard for over 70 years. The proprietary rubber formulation provides greater accuracy, control and rail consistency.



### **HIGH PRESSURE** BONDING

Precision is critical and cushion rubber bonding and placement are essential to the overall performance. Brunswick achieves superior accuracy and consistency through proprietary pneumatically controlled machines that bond the cushion rubber to the rails for a precision fit that doesn't vary.



#### SOLID WOOD DOVETAIL **SUPPORT**

Solid wood cross supports utilize dovetail joinery to connect the table frame at each slate joint. This provides superior performance, supporting the slate joints as if the slate was one piece.



#### **ROCK-SOLID** AND READY TO INSTALL

Brunswick tables come ready to assemble. We utilize machine nut and bolt construction techniques to achieve a rock solid fine furniture product that is easy to deliver and install in homes.



#### MACHINE RECESSED AREA

Recessed areas machined into the rail allow the rail cloth to be stapled securely many times over and not interfere with the rail attachment to the slate.



### STATE-OF-THE-ART FINISHING

Brunswick uses the best materials possible and undergoes the most demanding and time-consuming process to achieve the optimal billiard table finish. From using Polyurethane from world class finish suppliers to conducting a 12-step or more finishing process, Brunswick cuts no corners. The evidence is in the end results... Go Ahead and Feel It!



#### **KILN-DRIED.** STAINED, AND SEALED

Brunswick tables are built to last for generations. All solid wood materials are kiln-dried to a 6-8% moisture level, then stained and sealed to keep moisture out. A durable furniture finish completes the look of each product.



#### BRUNSWICK CERTIFIED SLATE

Our slate is measured to a rigorous standard twice exceeding industry specification. The slate is precisionmachined and leveled to within .01". Brunswick then checks for flatness on each side four times throughout the machining and curing process. Finally, each set is quality inspected and certified for playability.



### **GOLD CROWN VI**

The Gold Crown VI continues Brunswick's tradition of excellence as the newest edition of the legendary table series. The Gold Crown VI features a familiar design with modern styling. The new, low-profile leg base and hidden stretcher provide a streamlined appearance while the angular canted leg emphasizes the clean lines. The table also features all new rail castings in a brushed nickel finish for a sleek, high-end aesthetic.



### **FEATURES**

- High Performance<sup>™</sup> Nut Plate Construction
- SuperSpeed<sup>®</sup> Cushion Rubber
- Brunswick Certified Premium Slate

• Matching Gold Crown Wall Cue Rack (sold separately)

Size	9'
Dimensions (L x W)	114.7" x 64.8"
Weight	1,221 lbs*
Pocket Options	Drop Pocket or Gully
Legs	Standard
Slate	1" Framed
Cloth Color	14 options
Finish Options	Mahogany with Nickel Trim, Matte Black with Nickel Trim, Skyline Walnut/Espresso with Nickel Trim

### **TOURNAMENT EDITION**

The Gold Crown VI Tournament Edition table features tighter pockets engineered to strict World Pool-Billiard Association specifications. Table decals included.









### BIRMINGHAM

Combining rugged charm with an industrial, loft-style look makes the Birmingham a perfect choice for modern game rooms in need of a vintage touch. Featuring a distressed, rough-hewn finish with a cast iron decorative pedestal and turnbuckle stretcher element, the Birmingham is stylish and rustic down to the last detail.





### FEATURES

- Brunswick Certified Premium Slate
- SuperSpeed<sup>®</sup> Cushion Rubber
- Hand-hammered Rail Sights
- High Performance<sup>™</sup> Nut Plate Construction
- Rough-hewn Finish with Distressing
- Cast Iron Pedestal Base, Decorative Rail Spacer, and Turnbuckle Stretcher Element
- Matching Wall Rack Sold Separately

Size	8' or 9'
Dimensions	102" x 58" / 114" x 64"
Weight	1,123 lbs* / 1,361 lbs*
Pockets	Drop Pocket
Legs	Cast Iron
Slate	1" Framed
Cloth Color	14 options
Finish	Charcoal

\* Shipping weight

### MACKENZIE<sup>™</sup>

A dramatic double pedestal lends a contemporary look to a traditional design. The slightly distressed finish, mother-of-pearl rail sights, and graceful sweeping lines of the aprons give this table an artistic style that is fashioned to last.



### FEATURES

- Brunswick Certified
  High Performance<sup>™</sup>
- Construction • SuperSpeed<sup>®</sup> Cushi
- Mother-of-Pearl Rai
- Matching Wall Rack



	Size	8' or 9'
d Premium Slate	Dimensions (L x W)	102" x 58" / 114" x 64"
™ Nut Plate	Weight	813 lbs* / 1,090 lbs*
nion Rubber	Pockets	Drop Pocket
ail Sights	Legs	Unique
ck Sold Separately	Slate	1" Framed
	Cloth Color	14 options
	Finish	Aged Linen



### TREVISO<sup>™</sup>

Beautifully arched legs, a unique silhouette and stylishly rich espresso finish turn the Treviso into a classic-contemporary work of art. But this dramatically different table is no museum piece to be admired simply for its design. It also exhibits Brunswick's superior construction, quality craftsmanship, and exceptional playability.





### FEATURES

- High Performance<sup>™</sup> Nut Plate Construction
- SuperSpeed<sup>®</sup> Cushion Rubber
- Brunswick Certified Premium Slate
- Diamond-Shaped Mother-of-Pearl Rail Sights
- Base Frame Dovetails
- Matching Wall Rack Sold Separately

Size	8' or 9'
Dimensions	102" x 58" / 114" x 64"
Weight	823 lbs* / 1,036 lbs*
Pockets	Enclosed
Legs	Unique
Slate	1" Framed
Cloth Color	14 options
Finish	Espresso

\* Shipping weight

### **MERRIMACK**<sup>TM</sup>

Old World craftsmanship meets velvet-smooth play, courtesy of our Merrimack table. This classic design features hand-hammered metal hardware and distinctive artisan joinery — the ideal complement to a handsome, hand-rubbed antique finish that showcases the natural knots, grain, and texture of the table's rough-hewn wood.



### FEATURES

- High Performance<sup>™</sup> Construction
- SuperSpeed<sup>®</sup> Cush
- Base Frame Doveta
- Hammered Metal R
- Matching Wall Rac



	Size	8' or 9'
™ Nut Plate	Dimensions (L x W)	102.1" x 58.1" 114.1" x 64.1"
hion Rubber	Weight	887 lbs* / 1,078 lbs*
tails	Pockets	Drop Pocket
Rail Sights	Legs	Unique
ick Sold Separately	Slate	1" Framed
	Cloth Color	14 options
	Finish	Nutmeg



### $\mathbf{BRIXTON}^{{}^{\mathrm{TM}}}$

Who says contemporary and comfortable have to be mutually exclusive? Our Brixton table features clean lines and a sturdy yet streamlined design that showcases a unique "X" foundation — a contemporary look that's nicely balanced with hammered metal details and an antiqued finish that highlights the table's warm, natural patterns, and rough-hewn texture.





### FEATURES

- High Performance<sup>™</sup> Nut Plate
   Construction
- SuperSpeed<sup>®</sup> Cushion Rubber
- Base Frame Dovetails
- Hammered Metal Rail Sights
- Matching Wall Rack Sold Separately
- Size 8' or 9' 100.5" x 56.6" Dimensions (L x W) 112.5" x 62.6" 908 lbs\* / 1,127 lbs\* Weight Pockets Drop Pocket Unique Legs Slate 1" Framed Cloth Color 14 options Finish Options Driftwood \* Shipping weight

### BROOKLYN™

The Brooklyn delivers a swanky old-school New York style with a retro spin. A brushed black finish gives this table genuine authenticity and the silver stretchers bring this table from past to present with subtle style. This table is perfect for those who want a modern take on the legacy and history of Brunswick Billiards.



### FEATURES

- Brunswick Certified
  High Performance<sup>™</sup>
- Construction
- SuperSpeed<sup>®</sup> Cushic
- Silver Powder-Coate
- Brushed Metal Sight
- Matching Cue Rack




	Size	8'
d Premium Slate	Dimensions (L x W)	102.1" x 58.1"
" Nut Plate	Weight	700 lbs*
ion Rubber	Pockets	Drop Pocket
ed Stretchers	Legs	Unique
hts	Slate	1" Framed
k Available	Cloth Color	14 options
	Finish	Matte Black Wire-brush



### **METRO**<sup>TM</sup>

Metro's contemporary design, durability, craftsmanship, and precision make it a great choice for a billiard club or the home. Brushed aluminum accents enhance the look. Gully return available. Matching wall rack available, holds eight cues.





### FEATURES

- High Performance<sup>™</sup> Nut Plate Construction
- SuperSpeed<sup>®</sup> Cushion Rubber
- Brunswick Certified Premium Slate
- Black/Silver Round Pearlized Rail Sights
- Matching Wall Rack Sold Separately
- Tournament Edition features longer rails and tighter pockets engineered to strict World Pool-Billiard Association specifications. Table decals included.

Size	8' or 9'
Dimensions (L x W)	102.1" x 61.1" 114.2" x 67.1"
Weight (Drop Pocket)	866 lbs* / 1,037 lbs*
Weight (Gully)	892 lbs* / 1,073 lbs*
Pocket Options	Drop Pocket or Gully
Pocket Options Legs	Drop Pocket or Gully Unique
	. ,
Legs	Unique

### **SANIBEL**<sup>™</sup>

The Sanibel features a modern design with ultra clean lines and minimalist aesthetic. Specialized hand-hammered sights provide unique detailing and the new low-profile pockets keep the table incredibly sleek. The Sanibel is available in Rustic Gray, a weathered finish that showcases the wood's natural grain and texture.



### **FEATURES**

- Construction
- SuperSpeed<sup>®</sup> Cushion Rubber
- Solid Hardwood Construction
- Hand Hammered Rail Sights
- Matching Cue Rack Available



• Brunswick Certified Premium Slate • High Performance<sup>™</sup> Nut Plate

Size	8'
Dimensions	102" x 58"
Weight	880 lbs*
Pockets	Drop Pocket
Legs	Unique
Legs Slate	Unique 1"
•	



### **PARK FALLS**<sup>™</sup>

Park Falls has a classic look in a modern finish — a unique table that blends with a wide range of room settings. Hand-selected white oak is given a distressed finish, so each table is one of a kind.





#### **FEATURES**

- High Performance<sup>™</sup> Nut Plate Construction
- SuperSpeed<sup>®</sup> Cushion Rubber
- Brunswick Certified Premium Slate
- Diamond-Shaped Antique Black Metal Rail Sights
- Base Frame Dovetails
- Matching Park Falls Wall Cue Rack

Size	8'
Dimensions (L x W)	100.4 x" x 56.4"
Weight	793 lbs*
Pockets	Drop Pocket
Legs	Unique
Slate	1" Frames
Cloth Color	14 options
Finish	Greystone

### **CANTON**<sup>TM</sup>

Nothing says "rack 'em up" like the rustic-meets-industrial charm of our Canton pool table. With its artful hand-hammered sights and aged metal turnbuckle stretchers, corners, and hardware, this eight-foot table is the perfect marriage of proud craftsmanship and industrial design.



### FEATURES

- High Performance<sup>™</sup> Nut Plate Construction

- Corners, and Hardware
- Hand-Hammered Sights
- Matching Cue Rack Available

\* Shipping weight



• SuperSpeed<sup>®</sup> Cushion Rubber • Brunswick Certified Premium Slate • Aged Metal Turnbuckle Stretchers,

Size	8'
Dimensions (L x W)	102.1" x 58.1"
Weight	769 lbs*
Pockets	Drop Pocket
Legs	Unique
Slate	1" Framed
Cloth Color	14 options
	2 · optiono



### **CENTURION**<sup>™</sup>

The Centurion, a superb combination of streamlined styling and rigorous engineering standards, features attractive and sturdy pedestal-style legs, a leg stretcher, foot levelers, and gully return is available. Our competitionstyle Gold Crown wall rack is also available to beautifully match the Centurion table.





### FEATURES

- High Performance<sup>™</sup> Nut Plate Construction
- SuperSpeed<sup>®</sup> Cushion Rubber
- Brunswick Certified Premium Slate
- Round Rail Sights
- Optional Gully Return

Size	8' or 9'
Dimensions (L x W)	101" x 57" / 113" x 63"
Weight (Drop Pocket)	797 lbs* / 989 lbs*
Weight (Gully)	827 lbs* / 1,019 lbs*
Pocket Options	Drop Pocket or Gully
Legs	Pedestal
Slate	1" Framed
Cloth Color	14 options
Finish	Matte Black

\* Shipping weight

### **BRIDGEPORT**<sup>™</sup>

From its luxurious finish to its distinctive legs and pockets, the Bridgeport is designed with true transitional spirit. It's a blend of styles that can be adapted to an individual's preference. Beauty and practicality are key aspects of the Bridgeport, and it's built to meet the demands of an active household. This table's optional drawers can hold all the contents of any Brunswick play package.



### FEATURES

- High Performance<sup>™</sup> Nut Pl Construction
- Brunswick Certified Premi
- SuperSpeed<sup>®</sup> Cushion Rub
- Diamond-Shaped Mother-Sights
- Enclosed Pocket
- Optional drawers are avai finishes. Espresso finish
- without drawers.





	Size	8'
Plate	Dimensions (L x W)	99.6" x 55.6"
nium Slate	Weight	699 lbs* (761 lbs* with drawers)
ıbber	Pockets	Drop Pocket
-of-Pearl Rail	Legs	Unique
	Slate	1" Framed
ailable in all	Cloth Color	14 options
is available	Finish Options	Espresso, Graphite



### LEG OPTIONS





Ball and Claw

Round

	CHES	TNUT	ESPRESSO MATTE BLACK & RUSTIC		C GRAY TUSCANA					
	7'	8'	7'	8'	7'	8'	7'	8'	7'	8'
Ball and Claw	•	•	•	•						
Round	•	•	•	•						
Tapered	•	•	•	•	•	•		•		•
Talon	en	<b>C</b> •	•	•	•	•				

### $\textbf{GLENWOOD}^{{}^{\text{\tiny TM}}}$

A traditional table with modern sensibilities, the Glenwood is a graceful addition to any home. Plus, have it your own way with Brunswick's most versatile model. This customizable table offers a wide variety of table finishes, leg styles, cloth, and pocket styles. Design the perfect solid wood table for your home at an affordable price.

### FEATURES

- High Performance<sup>™</sup> Nut Plate Construction
- Brunswick Certified Premium Slate
- SuperSpeed<sup>®</sup> Cushion Rubber
- Pearlized Rail Sights
- Base Frame Dovetails

Size	7' or 8'
Dimensions (L x W)	86.5" x 48.5" 98.5" x 54.5"
Weight	589 lbs* / 683 lbs*
Pockets	Drop Pocket
Leg Options	Ball and Claw, Round, Tapered, Talon
Slate	1" Framed
Cloth Color	14 options
Finish Options	Chestnut, Espresso, Matte Black & Chestnut, Rustic Gray, Tuscana
* Shipping weight	

### **POCKET OPTIONS**



Shield



Espresso

Rustic Gray





Talon







### OAKLAND II<sup>™</sup>

The straight lines, simple design, and heavy proportion of the Oakland II table are trademark characteristics of the Arts & Crafts style of furniture originally popular during the 1890s to 1910s. This distinct table features solid wood rails, leather pockets, two storage drawers, and comes in beautiful chestnut and espresso finishes.





### FEATURES

- High Performance<sup>™</sup> Nut Plate Construction
- Brunswick Cushion Rubber
- Brunswick Certified Premium Slate
- Diamond-Shaped White Pearlized Rail Sights

8' Size Dimensions (L x W) 98.5" x 54.5" Weight 794 lbs\* Pockets Drop Pocket Unique Legs Slate 1" Framed Cloth Color 14 options Finish Options Chestnut, Espresso

### BAYFIELD<sup>™</sup>

No compromises necessary when you choose the Bayfield table for your home billiard room. All the quality and details are there: wide, solid wood rails; leather shield pockets; and pearlized diamond-shaped rail sights. Baseframe, aprons, and tapered legs are built for durability with a matte black or two-tone matte black/chestnut veneer.



### FEATURES

- High Performance<sup>™</sup> Nut Plate Construction
- Brunswick Cushion Rubber
- Diamond-Shaped White Pearlized Rail Sights





• Brunswick Certified Premium Slate

Size	8'
Dimensions	98.5" x 54.5"
Weight	680 lbs*
Pockets	Enclosed
Legs	Unique
Slate	1" Framed
Cloth Color	14 options
Finish Options	Matte Black, Matte Black & Chestnut
* Shipping weight	



### **BLACK WOLF II<sup>™</sup>**

Naturally dramatic, the Black Wolf II table is in its element in contemporary homes, from casually chic to sleek and sophisticated. Durable metal rail pocket corners, round rail sights, and jet-black laminate provide the perfect detail. Built for a lifetime of enjoyment.





### FEATURES

- High Performance<sup>™</sup> Nut Plate Construction
- Brunswick Certified Premium Slate
- Brunswick Cushion Rubber
- Round Rail Sights
- Optional Gully Return
- Leg Levelers

Size	7' or 8'
Dimensions (L x W)	89" x 51" / 101" x 57"
Weight (Drop Pocket)	621 lbs* / 728 lbs*
Weight (Gully)	636 lbs* / 743 lbs*
Pocket Options	Drop Pocket or Gully
Legs	Pedestal
Slate	1" Framed
Cloth Color	14 options
Finish	Black

\* Shipping weight

### ALLENTON™

A great addition to any home, the Allenton features solid wood rails, Brunswick-certified premium slate, and pearlized diamond-shaped sights to enhance your playing experience. Select the clean, strong lines of the veneered tapered legs in chestnut, espresso, tuscana, or driftwood finish, or opt for the solid wood ball and claw leg in chestnut, or espresso.



### FEATURES

- High Performance<sup>™</sup> Nut Plate Construction
- Brunswick Cushion Rubber
- Diamond-Shaped White Pearlized Rail Sights

† 8' Tapered leg option only





• Brunswick Certified Premium Slate

Size	7' or 8'
Dimensions (L x W)	98.6" x 47.6" / 97.6" x 53.6"
Weight	596 lbs* / 696 lbs*
Pockets	Drop Pocket
Leg Options	Ball & Claw, Tapered
Slate	1" Finished
Cloth Color	14 options
Finish Options	Chestnut, Driftwood†, Espresso, Tuscana†
* Shipping weight	



### **BILLIARDS** CLOTH

Brunswick Billiards wool cloth is fashioned to the same strict standards as the tables they lay on. Attention to detail and proprietary techniques ensure they stay uniformly resilient and aesthetically pleasing at the same time.

#### **CENTENNIAL® CLOTH**

- 100% luxurious Merino wool weave billiard cloth available in 14 colors to reflect your room's individual style.
- Centennial cloth does not pill or shed, maintaining a clean, sleek playing surface.
- Teflon<sup>®</sup> fabric protector\* is incorporated into the cloth fibers, safeguarding the cloth and table from occasional spills and protecting your investment without affecting play.
- Heavier Centennial cloth requires less frequent recovering of the table.



## **TREMONT**<sup>™</sup>

With its classic profile, arched baseframe, carved corners, and solid wood ball and claw legs, the Tremont embodies all the design characteristics of the quintessential pool table. It also embodies Brunswick's legendary construction, including 1.5" thick solid wood rails with Brunswick rubber cushions and 1" framed premium slate.



8'

97.6" x 53.6"

705 lbs\*

Drop Pocket

Ball & Claw

1" Framed

14 options

Chestnut, Espresso



### **FEATURES**

- High Performance<sup>™</sup> Nut Plate Construction
- Brunswick Cushion Rubber
- Brunswick Certified Premium Slate
- Diamond-Shaped White Pearlized Rail Sights



\* Shipping weight

Finish Options

Size

Weight

Pockets

Legs

Slate

Cloth Color

Dimensions (L x W)



#### TRADITIONAL CLOTH

- Woolen billiard cloth available in 14 colors to reflect your room's individual style.
- A 2,500 lb. cylinder steams and presses the cloth to give it a harder finish ensuring little or no pilling and faster play.
- All of the wool is bleached before dying to provide a cleaner and more vibrant colored product.
- Exclusive shearing process provides the smoothest playing surface possible.



Olive





Oceanside



Gun Metal Grey

\* Teflon® is a registered trademark of Chemours used under license by Brunswick Billiards.

### **ROOM SIZE CHART**

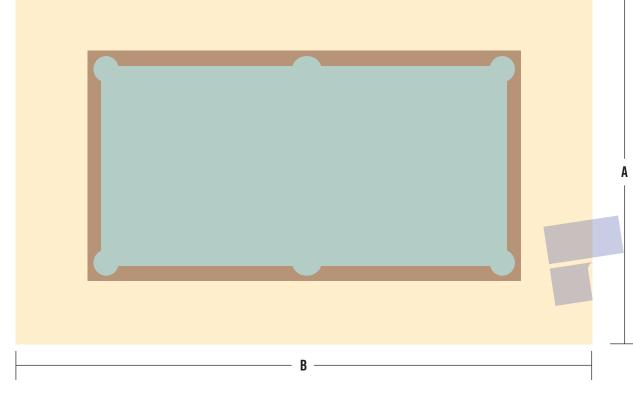
#### MINIMUM SPACE REQUIREMENTS

Use the chart to determine the room size needed for a particular pool table and cue combination.

 Seven-foot table: 3' 6" x 7' (Playing area: 38" x 76")
 I
 13' (A) x 16' (B)

 Eight-foot table: 4' x 8' (Playing area: 44" x 88")
 I
 13' 6" (A) x 17' (B)

 Nine-foot table: 4' 6" x 9' (Playing area: 50" x 100")
 I
 14' (A) x 18' (B)



Visit brunswickbilliards.com for game room inspiration.





#### **BRUNSWICK LIFETIME WARRANTY**

Every Brunswick table is a timeless tribute to excellence in design and workmanship. Proud to stand behind every product that carries the Brunswick name, Brunswick tables are guaranteed for a lifetime.

Please read all terms and conditions of the warranty. Brunswick reserves the right to change specifications without notice.

### BRUNSWICK CERTIFIED SLATE

Demonstrating our enduring commitment to superior performance, Brunswick meets or exceeds all Billiard Congress of America slate specifications. Diamond honed and stringently tested, Brunswick slate is certified for quality and comes with a lifetime warranty.

Different wood species offer unique texture and grain, as well as natural beauty. Minor variations in finish color may occur due to the natural characteristics of the wood. Photos may not be an accurate reflection of the product due to lighting conditions.

## SHUFFLEBOARD TABLES

Brunswick shuffleboard tables bring modern luxuries to classic gaming. Expert craftsmanship ensures our shuffleboards perform at the highest level and genuine designs give these boards an impeccable visual aesthetic.

### **BRIXTON<sup>™</sup> SHUFFLEBOARD**

### FEATURES

- $\bullet$  Hammered metal hardware and distinctive "X" foundation design
- Hand-rubbed antique finish showcasing the natural grains and texture of the cabinet's rough-hewn wood
- Climate adjusters
- Accessories include: four black weights, four red weights, built-in abacus scoring system, table brush, and shuffleboard wax

Table Size	12' / 14' / 16'
D:	147.3" x 29.6" x 32.3"
Dimensions (L x W x H)	171.3" x 29.6" x 32.3"
	195.3" x 29.6" x 32.3"
Weight	581 lbs* / 657 lbs* / 687 lbs*
Finish	Driftwood

\* Shipping weight



### **MERRIMACK<sup>™</sup> SHUFFLEBOARD**

### FEATURES

- Hammered metal hardware and distinctive joinery
- Hand-rubbed antique finish showcasing the natural grains and texture of the cabinet's rough-hewn wood
- Climate adjusters
- Accessories include: four black weights, four red weights, built-in abacus scoring system, table brush, and shuffleboard wax

Table Size	12' / 14' / 16'
<b>.</b>	147.3" x 29.6" x 32.3"
Dimensions (L x W x H)	171.3" x 29.6" x 32.3"
	195.3" x 29.6" x 32.3"
Weight	630 lbs* / 706 lbs* / 767 lbs*
Finish	Nutmeg







### $\textbf{CANTON}^{\text{\tiny TM}} \textbf{ SHUFFLEBOARD}$

#### FEATURES

- Aged metal turn-buckle stretcher, corners, and hardware
- Hand-rubbed antique finish showcasing the natural grains and texture of the cabinet's rough-hewn wood
- Climate adjusters
- Accessories include: four black weights, four red weights, built-in abacus scoring system, table brush, and shuffleboard wax

Table Size	12'
Dimensions (L x W x H)	147.3" x 29.9" x 32.3"
Weight	600 lbs*
Finish	Black Forest



### **ANDOVER™ SHUFFLEBOARD**

### FEATURES

- Multiple climate adjusters (four on the 12' model, six on the 14' model)
- Includes accessories: abacus set, four black weights, four red weights, board sweep, and shuffleboard wax
- Includes under cabinet storage areas

Table Size	12' / 14'
Dimensions (L x W x H)	147.4" x 29.9" x 32.1"
Weight	171.4" x 29.9" x 32.1" 531 lbs* / 596 lbs*
Finish Options	Chestnut, Espresso, Driftwood

\* Shipping weight

# element

### $\textbf{DELRAY}^{{}^{\scriptscriptstyle{\mathsf{T}}\!\!\mathsf{M}}} \textbf{ SHUFFLEBOARD}$

#### FEATURES

- Multiple climate adjusters (four on the 12' model, six on the 14' model)
- Includes accessories: abacus set, four black weights, four red weights, board sweep, and shuffleboard wax
- Under cabinet storage shelf
- Optional scorer available
- Optional light set (of two) available

Table Size	12' / 14'
Dimensions (L x W x H)	146.1" x 28.7" x 32.3" 170.1" x 28.7" x 32.3"
Weight	546 lbs* / 620 lbs*
Finish	Black

\* Shipping weight





### **SHUFFLEBOARD ACCESSORIES**



#### SHUFFLEBOARD LIGHT SET

Easy to install table lights keep the play surface illuminated no matter where you place your shuffleboard table. Sturdy steel construction with black finish will complement any surroundings. Set of two fits the Andover, Delray, Brixton and Merrimack shuffleboard tables.



#### SHUFFLEBOARD SCORER

This beautiful Brunswick-branded electronic scorer keeps your attention on the game. Spend your time setting up the next shot and leave the score to this accurate, easy to install unit. Straddles the table so players at each end know the score at a glance. Fits the Brixton, Merrimack, Delray, and Andover shuffleboard tables.



#### **SHUFFLEBOARD BOWLING PINS**

Turn one classic game into two with Brunswick's Shuffleboard Pins. Crafted out of solid wood, this miniature bowling set includes a wooden rack for easy set-up and 10 matching pins adding a whole new level of competition to your shuffleboard table.



#### SHUFFLEBOARD WAX

Designed to help maintain optimum playability, Brunswick's shuffleboard wax allows you to have perfect control of your game.



#### SHUFFLEBOARD WEIGHT SET

Made from heat-treated hardened steel, Brunswick Billiards chrome-plated shuffleboard weights meet TSA tournament specifications. Includes four red and four black weights.

### **TABLE TENNIS**

Brunswick Billiards gives table tennis a treatment of modern finesse. Enjoy a premium experience-whether just starting off or an expert in training.





### SMASH 7.0<sup>™</sup> TABLE TENNIS

### **FEATURES**

- Black or pink playing surface with repeat roller coating
- Material: 25mm thick MDF
- Frame: 20mm x 60mm heavy gauge steel tubing with silver powder coating
- Carriage: 40mm x 40mm heavy gauge steel tubing with silver powder coating
- Caster diameter: 100mm
- Premium net, post clamps and a ball & paddle set included
- Folds up for storage

Dimensions	108" x 60" x 30"
(L x W x H)	36" x 60" x 63" (folded)
Weight	265 lbs*
Finish Options	Black, Pink

\* Shipping weight



### SMASH 5.0<sup>™</sup> TABLE TENNIS

### FEATURES

- Blue playing surface with repeat roller coating
- Material: 18mm thick MDF
- Frame: 20mm x 50mm heavy gauge steel tubing with silver powder coating
- Carriage: 35mm x 35mm heavy gauge steel tubing with silver powder coating
- Caster diameter: 75mm
- Premium net, post clamps, and ball & paddle set included
- Folds up for storage

Dimensions	108" x 60" x 30"
(L x W x H)	36" x 60" x 63" (folded)
Weight	220 lbs*
Finish	Blue

# SMASH 7.0<sup>™</sup> I/O TABLE TENNIS

### **FEATURES**

- Designed for indoor or outdoor play
- Black playing surface with repeat roller coating
- Material: 4mm aluminum clad ABS
- Frame: 20mm x 60mm heavy gauge steel tubing with silver powder coating
- Carriage: 50mm x 50mm heavy gauge steel tubing with silver powder coating
- Caster diameter: 125mm
- Premium net, post clamps and a ball & paddle set included
- Folds up and rolls away for storage

Dimensions	108" x 60" x 30"
(L x W x H)	36" x 60" x 63" (folded)
Weight	176 lbs*
Finish	Black

\* Shipping weight



# \* Shipping weight SMASH 3.0<sup>™</sup> TABLE TENNIS

### FEATURES

- Green playing surface with repeat roller coating
- Material: 16mm thick MDF
- Frame: 20mm x 40mm heavy gauge steel tubing with silver powder coating
- Carriage: 30mm x 30mm heavy gauge steel tubing with silver powder coating
- Caster diameter: 50mm
- Premium net, post clamps, and ball & paddle set included
- Folds up for storage

Dimensions (L x W x H)	108" x 60" x 30" 36" x 60" x 63" (folded)
Weight	176 lbs*
Finish	Green





### **TABLE TENNIS ACCESSORIES**



#### TABLE TENNIS PADDLE AND **BALL SETS**

Be ready to play anytime with performance-quality rackets and Brunswick balls with high control characteristics for consistent play and precision. Choose from a two- or four-player pack.



### TABLE TENNIS PREMIUM NET & POST

Our premium tournament-grade net and post system features high performance steel post and clips. The assembly is a simple snap and the net has easy adjustments. The premium cotton blend net measures 69.25".

## TABLE TENNIS CONVERSION TOPS



#### **CT8 TABLE TENNIS CONVERSION TOP**

The friendly competition never ends with this durable, foam pad-backed table tennis conversion top. Includes everything you need to become the next neighborhood champ, including paddles, balls and clip-on net. This game top from Brunswick is manufactured to meet California's formaldehyde emissions regulations.




#### **CT7 TABLE TENNIS CONVERSION TOP**

Features a durable foam pad-backed top and measures 54" W x 92.3" L. Fits seven-foot Brunswick pool or air hockey tables and includes paddles, balls, and clip-on net.



#### TABLE TENNIS **CONVERSION TOP** CADDY

This space saving caddy is ideal for storing Brunswick table tennis conversion tops when not in use. Compact with a contemporary black finish and sturdy black caster wheels allowing for easy mobility. Compatible with both the Brunswick CT7 table tennis conversion top and the CT8 table tennis conversion top.



# FOOSBALL TABLES

Get the whole family involved with our premium Brunswick Foosball tables. The quality craftsmanship of these tables allows you to control your game with precision and a variety of styles provide a great match for any space.





### **MERRIMACK<sup>™</sup> FOOSBALL**

### **FEATURES**

- Hammered metal hardware and distinctive joinery
- Hand-rubbed antique finish showcasing the natural grains and texture of the cabinet's rough-hewn wood
- Three-man goalie for fast play
- Pre-assembled player roads with three-piece bearings
- End ball returns
- Includes four balls

#### Dimensions (L x W x H) 56" x 56" x 36"

Weight	202 lbs*
Finish	Nutneg

\* Shipping weight



### **BRIXTON<sup>™</sup> FOOSBALL**

#### FEATURES

- Hammered metal hardware and distinctive "X" foundation design
- Hand-rubbed antique finish showcasing the natural grains and texture of the cabinet's rough-hewn wood
- Three-man goalie for fast play
- Pre-assembled player rods with three-piece bearings
- End ball returns
- Includes four balls

#### Dimensions (L x W x H) 56" x 56" x 36.3"

Weight	177 lbs*
Finish	Driftwood





### **PREMIER<sup>™</sup> FOOSBALL**

#### FEATURES

- Sturdy vinyl cabinet and melamine play surface
- Three-man goalie for fast play
- Unique metal "X" frame base for increased stability
- Pre-assembled player rods with three-piece bearings
- End ball returns
- Adjustable levelers

#### Dimensions (L x W x H) 56.3" x 49.8" x 36"

Weight	250 lbs*
Finish	Weathered Oak

\* Shipping weight



### **KICKER<sup>™</sup> FOOSBALL**

#### FEATURES

- Brunswick exclusive sturdy cabinet with a matte black finish
- Three-man goalie offers a wall of defense and incredibly fast play
- Adjustable leg levelers make installation and leveling easy on uneven floors
- Externally-attached cup holders secure refreshments away from the playing surface
- Dual-side ball returns make ball retrieval easy and keeps the game fast

Dimensions (L x W x H) 56" x 30" x 35"

Weight	181 lbs*	
Finish	Matte Black	

\* Shipping weight

# **EURO SCORER™ FOOSBALL**

#### **FEATURES**

- One-man goalie for realistic play
- Inclined corners for fast, non-stop play
- Sturdy cabinet with a scratch-resistant laminate in a rich walnut finish
- Brunswick exclusive humanistic counter-balanced men allow easier cross-court shots
- Laminate playfield with full-color logo
- Chrome-plated steel rods (0.62" diameter/0.12" thick wall) resist bending and withstand abuse
- Four integral and removable rubber cup holders keep refreshments securely away from the playing surface
- Adjustable leg levelers

Weight	193 lbs*
Finish	Walnut





## **AIR HOCKEY TABLES**

This arcade attraction offers years of family fun. Brunswick Billiards air hockey tables provide everything you need to keep score and keep your table operating smoothly.

BRUNS



#### FEATURES

- Unique metal "X" frame base for increased stability
- Convertible game table covers allow for multi-functional use of the table
- Adjustable leg levelers
- Dual embedded abacus scorers
- Commercial grade play surface with unique graphics
- Commercial grade blower motor
- Accessories included: two white mallets and four pucks (two red, two black)

Table Size	6'
Dimensions (L x W x H)	87" x 47" x 31.25"
Weight	187 lbs*
Finish	Weathered Oak



